## **Daily Lesson Plan**

**Book: Pre Primary** 

Lesson: Fruits Names"

Subject: English

Day: 01

Student Learning Outcomes	Teacher's Note
Students will be able to:	<ul> <li>Topic key points/ Introduction:</li> <li>The sound of fruit nerves</li> </ul>
<ul> <li>recognize the fruits name and pronounce its sound.</li> <li>use fruit vocabulary and its context.</li> </ul>	<ul> <li>The sound of fruit names</li> <li>Key Vocabulary:</li> <li>mango, grapes, orange, apple,</li> <li>banana, peach</li> </ul>
Mata	viale

Materials

A basket or bag to collect objects. flash cards or objects starting with fruit names"

Textbook

flash cards starting with fruit names"

### Activities

## Brainstorming/Warm up:

"Let's wake up our brains! Can you clap your hands and say the alphabet with me?" "If you could choose one letter to be today, which letter would you pick and why?"



## Activity:

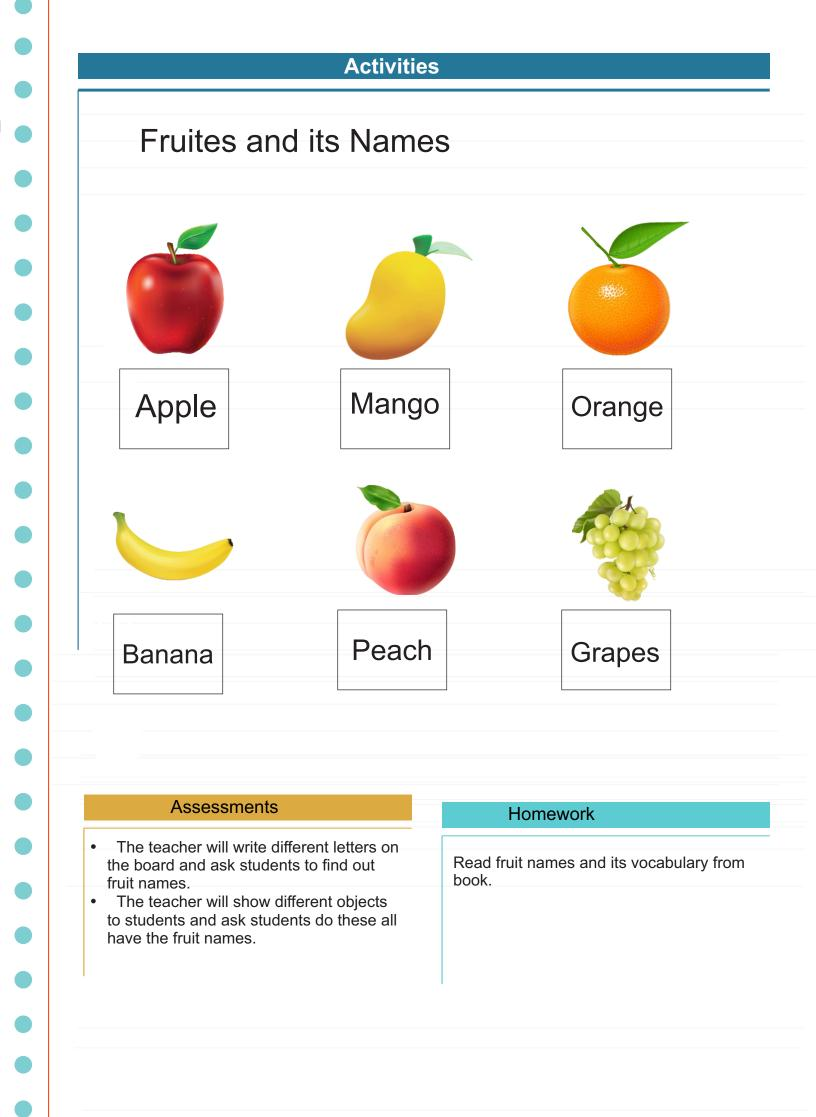
"What's your favorite fruit?

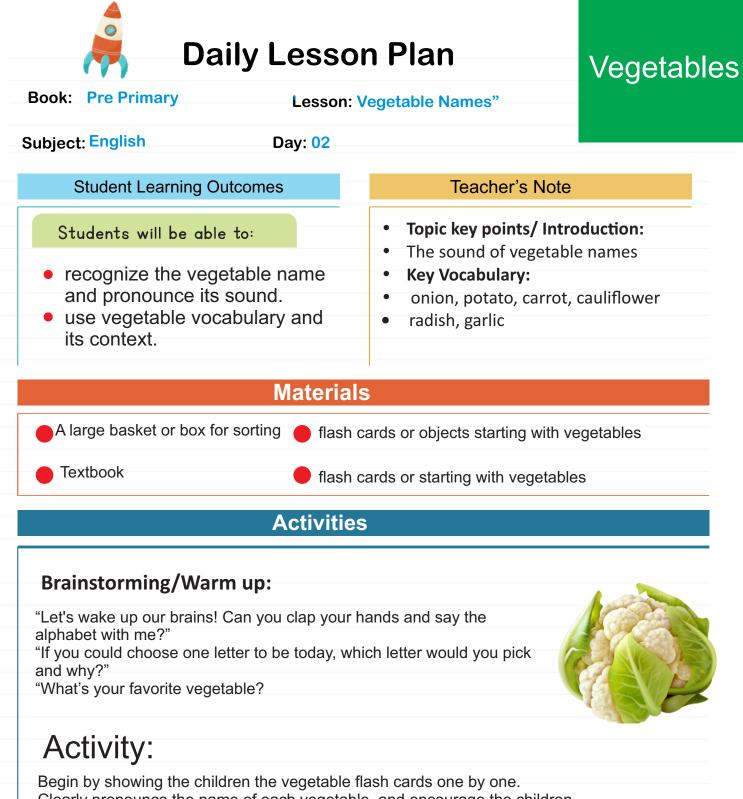
Introduce the Game: Begin by saying, "I spy with my little eye something that is red and round." The children will guess that it's an apple.

Take Turns: Let the children take turns saying "I spy" with different fruits in the room.

Encourage them to describe the color, shape, or size of the fruit they're thinking of Fruit Identification:

Once the child guesses the correct fruit, you can show it and ask them to say its name and describe it. This helps reinforce fruit vocabulary.





Clearly pronounce the name of each vegetable, and encourage the children to repeat after you.

Example:

#### "This is a carrot. Can you say 'carrot'?

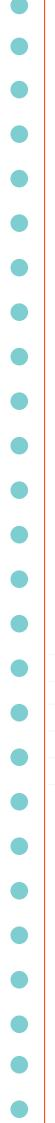
"Vegetable Sorting Activity: Scatter the vegetable picture cards and name cards on the table or floor.

Ask the children to match each vegetable picture with its corresponding name card.

Once they've matched the cards, guide them to sort the vegetables into different groups.

For example:

Root vegetables (e.g., onion, potatoes, carrot, cauliflower, radish, garlic)



# Activities Vegetables and its Names Onion Potato Carrot Cauli Radish Garlic Flower

Assessments	Homework
<ul> <li>The teacher will write different letters on the board and ask students to find out vegetable names.</li> </ul>	Read vegetable names and its vocabulary from book.
<ul> <li>The teacher will show different objects to students and ask students do these all have the vegetable names.</li> </ul>	