LESSUII Plati				
Grade: One	Subject: Maths	Term: 2 nd	Time: 40min	
Teacher's Name:	Wee	k: 5	ay: 1	
Unit 2: Number (•	c: Summary and Revie	ew Exercise	
(Addition, Subtra	action)			
Student Learning	g Outcomes:			
 Solve exerci 	ise.			
Resource Materi	al:			
Worksheet, Black	, White board, Maths	textbook		
Warm-up Activit	ies:		5mins	
Before beginning	the lesson, ask stude	nts to say "Tasmiyah".	•	
Tell students toda	ay they are going to re	evise unit.		
Ask them: What o	does addition means?	How do numbers add	d?	
Teaching and Lea	arning Activities:		25 mins	
 Ask student 	s few questions abou	t number operations.		
Have them	open their textbook r	page (83) and ask ther	n to solve Q1	
and 2.				
 Roam arour 	nd the class and guide	them if needed.		
Review:			5mins	
Check students w	ork and correct their	mistakes.		
Evaluation:			0min	
N/A				
Homework:			5mins	
6-1 - 02 - 06:-1	la ata a a ta la a a ta			

Solve Q3 - Q6 in their notebooks.

	LCJ	50 11	· Idii		
Grade: One	Subject: Maths		Term: 2 nd		Time: 40min
Teacher's Name:	V	Week:	5	Day	<i>ı</i> : 2
Unit 2: Whole No	umbers T	opic:	Summary and	d Reviev	v Exercise
Student Learning	g Outcomes:				
Solve exerci	ise.				
Resource Materi	al:				
Worksheet.					
Warm-up Activit	ies:				5mins
Before beginning	the lesson, ask stu	udent	s to say "Tasn	niyah".	
Tell students toda	ay they are going t	to rev	ise unit.		
Ask them: How to	mental calculation	n is d	one?		
Teaching and Lea	arning Activities:				25 mins
Ask them a	few questions abo	out su	btraction.		
 Have them 	open page 85 and	l ask t	hem to solve	Q7 in th	neir notebooks.
 Check their 	work guide them	need	ed.		
Review:					5mins
Check the worksh	neet, in front of the	e stud	lents. And co	rrect the	eir mistakes.
Evaluation:					0min
N/A					
Homework:					5min
Solve Q8 in noteb	ooks.				

Grade: One	Subject: Ma	iths	Term: 2 nd		Time: 40min
Teacher's Name:		Week: 5		Day	y: 3
Unit 2: Numbers	Operations	Topic	: Revision		

Student Learning Outcomes:

- Add a 2-digit number to a 1-digit number.
- Add a 2-digit number to 10s.
- Add two, 2-digit numbers.

Resource Material:

Worksheet

Teaching and learning Activities:

10 mins

- Before beginning the lesson, ask students to say "Tasmiyah".
- Tell the students that they are going to revise and practice the unit by solving worksheet.
- Give worksheet, to them and instruct them to complete the worksheet on time.
- Guide them to solve the worksheet.

Guide them to solve the worksheet.	
Review:	10mins
Check the worksheet, in front of the students. And correct their	mistakes.
Evaluation:	0min
N/A	
Homework:	0min

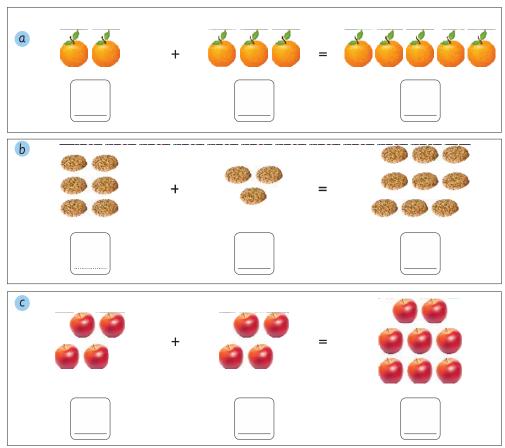
N/A

Name: _____

Subject: Maths

Topic Name: Revision

1. Lets count and add.



2. Add the following.

T O 1 2 + 3 T O 3 5 + 1 0

T O 5 6 + 2 0 T O 1 5 + 1 2

T O 1 4 + 4 4 T O 3 2 + 2 1 T O 2 2 + 6 0

Grade: One Subject: Maths Term: 2 nd	Time: 40min
Teacher's Name: Week: 5 Day: 4	
Unit 2: Numbers Topic : Revision Operations	
Student Learning Outcomes:	
 Recognise the use of symbol to represent an unknown. 	
 Such as + 4 = 7 , 3 + 4 = Add numbers (up to 20) by 	mental
calculations.	
 Construct addition sentence from given number stories. 	
Resource Material:	
Worksheet	
Teaching and learning Activities:	10 mins
 Before beginning the lesson, ask students to say "Tasmiyal 	า".
 Tell the students that they are going to revise and practice solving worksheet. 	the unit by
 Give worksheet, to them and instruct them to complete th on time. 	ie worksheet
 Guide them to solve the worksheet. 	
Review:	10mins
Check the worksheet, in front of the students. And correct their	mistakes.
Evaluation:	0mins
N/A	
Homework:	0mins
N/A	

Work	sheet 20mins
Name: Subject: Math	ns Topic Name: Revision
1. Complete the following equation	ıs.
a) 6 + 5 =	b) + 6 = 12
,	,
c) 4 + =	d) 10 + = 13
c) 4 + =	u) 10 + _ 13
2. Add 36 and 15 using mental strat	egy.
	rden. Gardener plants 32 more. How
many mango trees are there now	valtogether?
+ = =]
	1
1 Saha has 7 suncakes and Avesha	has 2 cuncakes. How many do they
4. Saba has 7 cupcakes and Ayesha	has 5 cupcakes. How many do they
have altogether?	

Grade: One	Subject:	Maths	Term: 2 nd		Time: 40min
Teacher's Name:		Wee	ek: 5	Da	y: 5
Unit 2: Numbers Operations		Topic: Re	vision		

Student Learning Outcomes:

- Compare numbers from 1 to 20 and find "how many less" one is from another.
- Recognise subtraction as a difference and take away and use symbol
 "_"
- Subtract 1-digit number from 1-digit number.
- Subtract 1-digit number from 2-digit numbers with borrowing.

Resource Material:

Worksheet

Teaching and learning Activities:

10 mins

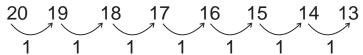
- Before beginning the lesson, ask students to say "Tasmiyah".
- Tell the students that they are going to revise and practice the unit by solving worksheet.
- Give worksheet, to them and instruct them to complete the worksheet on time.
- Guide them to solve the work sheet.

Review:	10mins
Check the worksheet, in front of the students. And correct their r	nistakes.
Evaluation:	0min
N/A	
Homework:	0min

N/A

Name: _____ Subject: Maths Topic Name: Revision

1. Compare the numbers and write how much a number is less from the other.

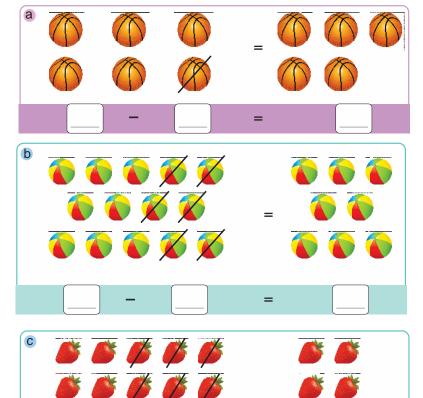


15 is less than 18.

13 is less than 20.

16 is less than 19.

2. Count, subtract and write.



3. Solve.

T O 2 9 - 8 T O 3 9 - 4 T O 4 9 - 2 T O 5 8 - 5

T O 3 5 - 2 T O 1 7 - 2

T O 2 4 - 3

Grade: One Subject: Maths Term: 2 nd	Time: 40min
Teacher's Name: Week: 5 Day: 6	
Unit 2: Numbers Operations Topic: Revision	
Student Learning Outcomes:	
 Subtract 2-digit numbers from 2-digit numbers without bor 	rowing.
 Recognise the use of symbolto represent an unknown 	such as
9 7 =	
 Subtract the numbers (up to 20) by mental calculations. 	
 Construct subtraction sentences from given number stories 	S.
Resource Material:	
Worksheet	
Teaching and Learning Activities:	10 mins
 Before beginning the lesson, ask students to say "Tasmiyah 	ı ".
 Tell the students that they are going to revise and practice 	the unit by
solving a worksheet.	
 Ask them a few questions about unit. Give the worksheet to 	o the
students and instruct them to complete the worksheet on t	time. Guide
them to solve the worksheet.	
Review:	10mins
Check the worksheet, in front of the students. And correct their r	mistakes.
Evaluation:	0min
N/A	
Homework:	0min
N/A	